
Position Transducers up to 900 mm

Series LWH



Special features

- very long life >100 x 10^{6} movements
- outstanding linearity
- high resolution 0.01 mm
- very high operating speedconnection via plug and
- socket to DIN 43 650 (hydraulic connector)
- protection class IP 54

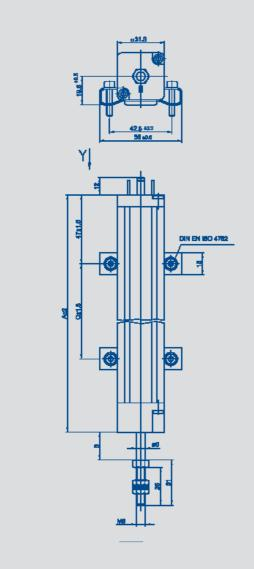
Designed for the direct, absolute measurement of displacement or length in control regulation and measuring applications.

High resolution (0.01 mm) combined with a stroke length of up to 900 mm permits the accurate measurement of linear displacement. Rack and pinions or similar devices are not required because the design of the transducers is such that they may be built directly into the mechanical system.

Tighter tolerances on the extruded body combined with a special surface treatment permit high operating speeds and reduced wear. A pivoting front bearing over comes "stickslip" type of operation even where some angular or out of parallel errors are present. The technique for fixing and making connections to the resistance track ensures the highest degree of reliability even under harsh working conditions.

By mounting overhead on difficult-to-reach machines it is possible to premount the clamps to the mounting surface and then simply "snap-on" the transducer.

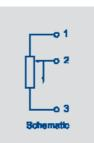
The transducer has mounting grooves on all four housing surfaces. Thus the transducer can always be mounted with the resistance element directed upwards (recognizable by the position of the middle mounting groove directly across from the resistance element), independent of the mounting surface. Erosion particles from inside the transducer will therefore not remain on the resistance element, improving the lifespan of the sensor.



Connection pin seeigmen Septian







Description	
Housing	aluminium, anodized
Fixings	see drawing, "snap-on" clamps, adjustable
Actuator	stainless steel, rotatable
Bearings	pivoting sleeve bearing
Resistance element	conductive plastic
Wiper assembly	precious metal multi-finger wiper, elastomer-damped
Electrical connections	4pole socket to DIN 43650

Type designations	LWH 75	LWH 100	LWH 130	LWH 150	LWH 225	LWH 300	LWH 360	LWH 450	LWH 500	LWH 600	LWH 750	LWH 900	
Electrical Data													
Defined electrical range	75	100	130	150	225	300	360	450	500	600	750	900	mm
Electrical stroke	76	102	132	152	228	304	366	457	508	610	762	914	mm
Nominal resistance	3	3	3	5	5	5	5	5	5	5	10	10	kΩ
Resistance tolerance	20												±%
Independent linearity	0.1	0.1	0.09	0.08	0.07	0.06	0.05	0.05	0.05	0.05	0.04	0.04	±%
Repeatability	0.01												mm
Recommended operating wiper current	≤1												μA
Max. wiper current in case of malfunction	10												mA
Max. permissible applied voltage	42												V
Effective temperature coefficient of the output-to-applied voltage ratio	typical 5												ppm/K
Insulation resistance (500 VDC, 1 bar, 2 s)	≥10												MΩ
Dielectric strength (50 Hz, 2 s, 1 bar, 500 VAC)	≤100												μA
Mechanical Data													
Body length (dimension A)	148	173	203	223	300	375	438	528	579	680	833	985	±2 mm
Mechanical stroke (dimension B)	83	109	139	160	236	312	373	465	515	617	769	922	±2 mm
pacing of fixing clamps (dimension C)	52.5	77.5	108.5	128.5	204.5	280.5	343.5	433.5	484.5	585.5	738.5	890.5	±1.5 mm
Total weight	220	250	290	320	410	500	570	680	740	870	1050	1230	g
Weight of actuator and wiper	50	55	60	65	85	100	115	135	145	170	210	245	g
Operating force horizontal vertical	< 10 < 10												N N
Max. permitted torque for fixing screws (with washers)	240												Ncm

Environmental Data					
Temperature range	-30 +100	°C			
Vibration	5 2000	Hz			
	$A_{max} = 0.75$	mm			
	$a_{max} = 20$	g			
Shock	50	g			
	11	ms			
Life	>100 x 10 ⁶	movements			
Operating speed	10	m/s max.			
Operational acceleration	200 (20 g)	m/s ² max.			
Protection class	IP 54 (DIN 400 50 / IEC 529)				

Novotechnik Messwertaufnehmer OHG

Postfach 4220 73745 Ostfildern (Ruit) Horbstraße 12 73760 Ostfildern (Ruit)

Tel. +49 711 44 89-0 Fax +49 711 44 89-150 info@novotechnik.de www.novotechnik.de

© 03/2006 Art.-Nr.: 062 724 Printed in Germany

Important

All the values given in this data sheet for linearity, lifetime and temperature coefficient in the voltage dividing mode are quoted for the device operating with the wiper voltage driving on operational amplifier working as a voltage follower, where virtually no load is applied to the wiper ($I_{\rm e} \leq 1 \mu A$).

Order designations					
Туре	Art.no.				
LWH 75	024303				
LWH 100	024304				
LWH 130	024305				
LWH 150	024306				
LWH 225	024309				
LWH 300	024312				
LWH 360	024314				
LWH 450	024318				
LWH 500	024320				
LWH 600	024324				
LWH 750	024330				
LWH 900	024336				
Other lengths on request					

Other lengths on request

Included in delivery

- 1 plug connector GDM 3009,
- 1 sealing gasket GDM 3-16,
- 2 fixing clamps with 4 screws

Recommended accessories Pivot head (see accessoires) Z 60

Process-controlled indicators MAP... with display Signal conditioner MUW.../MUK ... for standardized output signals