
BARCRAPHS

OMB 20



- Bi-colour LED 1 x 20
- 0...2/5/10 V
- 0...5/20 mA, 4...20 mA
- Size of DIN 72 x 24 mm
- Power supply 7...32 V DC/AC

Description

The OMB 20 model is a panel bargraph with one bi-colour column of 20-segment LED.

For its dimensions it is suitable for mosaic panels mounting applications.

Operation

The instrument is designed for simple measurement without further control. Selection of colour projection is set by shorting links inside the instrument.

Calibration

Projection for maximum value of input signal is adjustable by potentiometer at the terminal board, offset (zero shifting) may be set by shorting links inside the instrument.



Technical data

MEASURING RANGE	Impedance/Max.drop
05 mA	< 260 mV
020 mA	< 260 mV
420 mA	< 260 mV
02 V	1 MOhm
05 V	1 MOhm
010 V	1 MOhm

PROJECTION

Display:

1x 20 LED, red - green	
display colour is adjustable by	shorting links inside the instrument

INSTRUMENT ACCURACY

Tempco:	100 ppm/°C
Accuracy:	±1 % of ranae
Overload capacity:	10x (t < 100 ms), 2x (long-term)
Calibration:	at 25°C and 40 % r.h.

POWER SUPPLY

7...32 V DC/AC, max. 180 mA, with galvanic separation

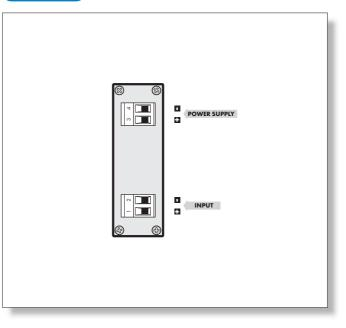
MECHANIC PROPERTIES

Material:	Noryl GFN2 SE1, incombustible UL 94 V-I
Dimensions:	72 x 24 x 100 mm
Panel cut-out:	68 x 22,5 mm

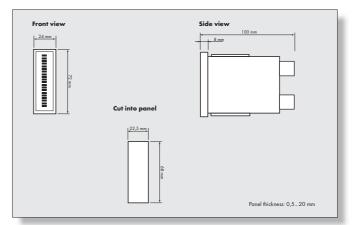
OPERATING CONDITIONS

Connection:	connector terminal board, conductor section up to 2,5 mm ²
Stabilization period:	within 15 minutes after switch-on
Working temperature	: 0°60°C
Storage temperature:	-10°85°C
Covering:	IP40 (front panel only)
Electrical safety:	EN 61010-1, A2
Overvoltage category	: for pollution degree II
	II instrument power supply, input (300 V)

Connection



Dimensions



Order code

ОМВ 20 - <u>×</u>	
	Input k: 0.5 mA B: 0.20 mA C: 4.20 mA D: 0.2Y E: 0.5Y F: 0.10Y Z: upon request